

Market Outlook Opportunities & Challenges

Birla Sun Life Asset Management Company Limited

Agenda

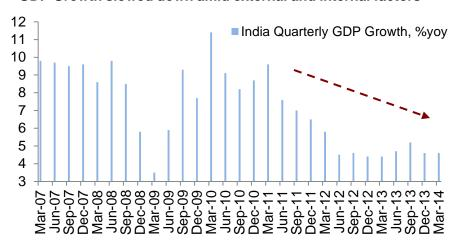


- Indian Markets
 - 2013: Where we got lost
 - 2014-15: Winds of change- The way ahead
 - India Inc.: On the path to recovery
 - Budget view
 - Valuations and Expectations
- Market Outlook

Policy inertia impacted investments & growth



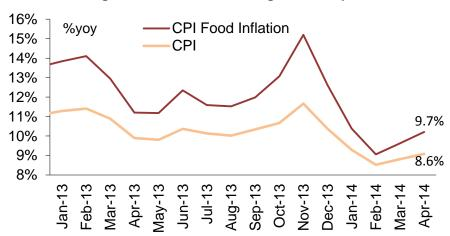
GDP Growth slowed down amid external and internal factors



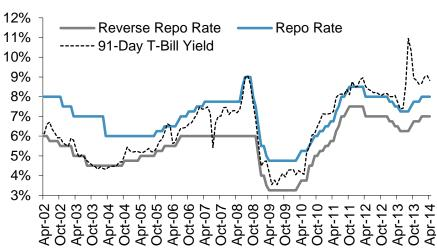
Industrial Production - flat for the last ~2.5 years now



Persistent high inflation resulted in high rates, input costs



Increasing interest rates have hit margins, investments



Source: Morgan Stanley Research



India 2015 & beyond : The way ahead

Pillar of future growth

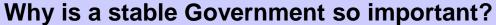


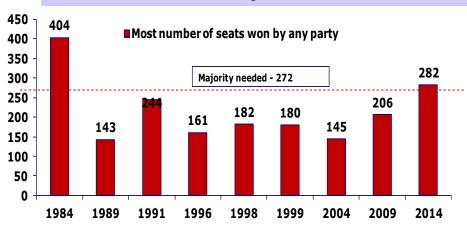
Key drivers:

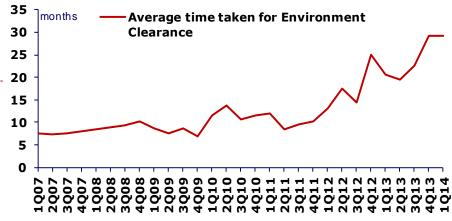
- 1. Politics stable, strong Government, after 30 years
- 2. Investment cycle: policy push + cyclical upswing
- 3. Inflation and interest rates to cool down
- 4. Current Account and Currency have stabilized
- 5. Budget View

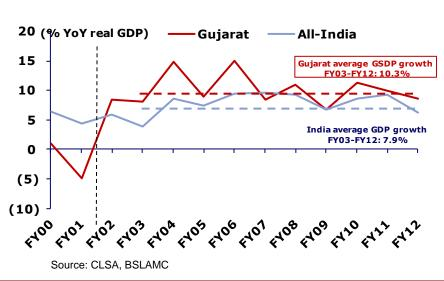
1: Politics: Stable, Strong.....after 30 years

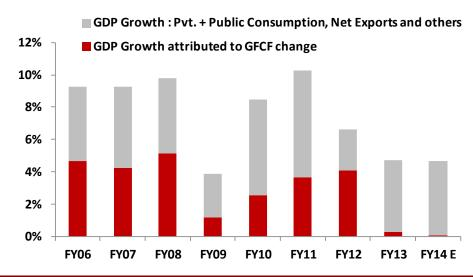












Birla Sun Life Asset Management Company Limited

Politics: Stable, Strong.....after 30 years



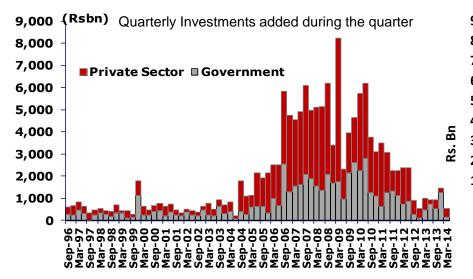
Priorities of the new regime

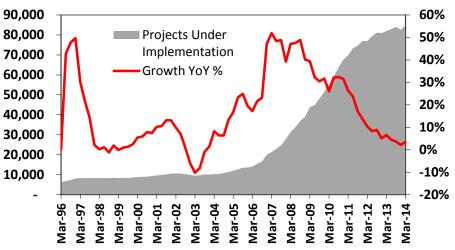
- 1. Reduce Inflation Release food stock, Restructure APMC laws
- 2. Improve Governance, decision-making
- Job creation by stimulating manufacturing investments liberalize
 FDI limits and law, create industrial clusters
- 4. Reforms in mining, power sectors and land acquisition
- **5. PSU reforms -** Holding company structure
- 6. Accelerate infrastructure creation
 - Dedicated Freight Corridor, 100 new cities, River-linking, Road and Rail Diamond Quadrilateral, National Gas Grid, Strengthen Power Grid, High Speed Rail, Alternate Energy

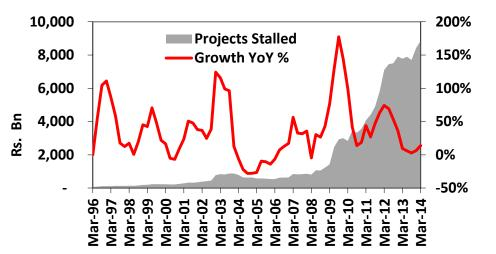
Investment cycle: Policy push + Cyclical upswing



As bad as it gets: USD 130 billion projects stalled





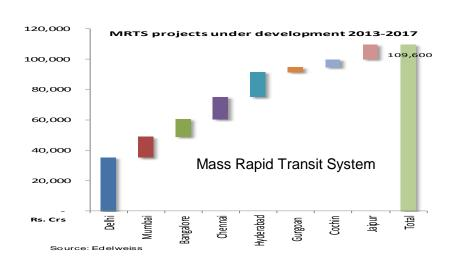


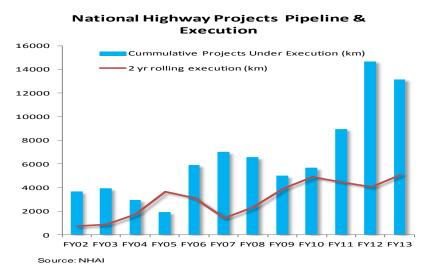
- Investment cycle suffered a virtual collapse. Corporate sentiments were impaired due to lack of clear road map, slowing GDP growth and elevated cost of capital.
- Projects worth INR 8,000 bn got stalled due to Fuel linkages /EC/FC/Regulatory Clearances, creating a large back log of capital work in progress.
- Better policy framework and governance to revive investments.

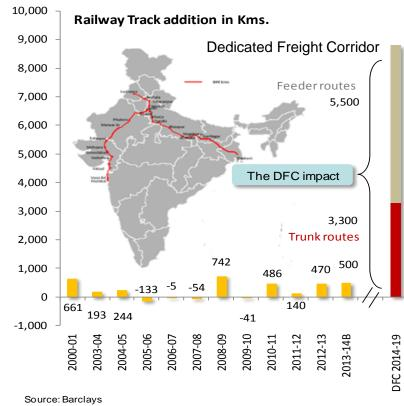
Birla Sun Life Asset Management Company Limited

Investment cycle: The opportunity









- FDI in critical sectors like defense, media
- Policy for labor-intensive sectors like textiles and construction are likely

Birla Sun Life Asset Management Company Limited

New Government Report Card



10

'Minimum Government, Maximum Governance' on its way

- a) Abolished several Group of Ministers (GoM) and Empowered GoM (EGoM)
- b) Downsized the cabinet
- c) Emphasized time-bound and transparent decision-making and sharply increased the accountability of bureaucrats and ministers alike.

Kick-starting the investment cycle

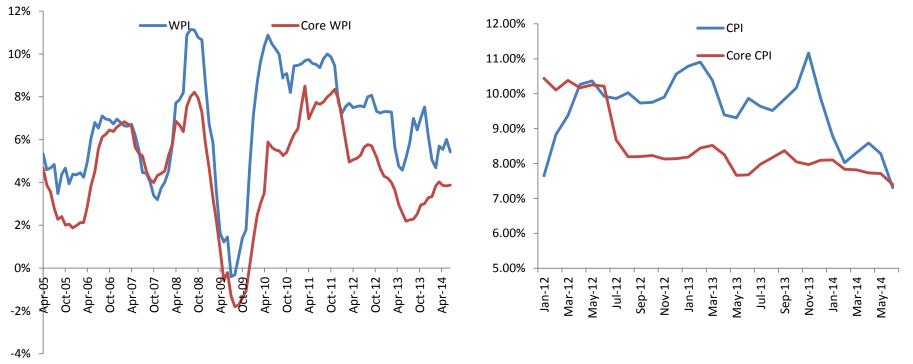
- a) Government promised to achieve 25km/day of road construction in FY15
- b) Issues with 3 critical railway links for coal transportation stuck for a long time on various issues are being resolved with at least one project now on track.

Inflation Control: The road is long

- Measures to address inflation in the short term
- Exhorting states to delist trade of fruits and vegetables through the Agriculture Produce Market Committees (APMCs)- so farmers can sell directly
- The budget also promised a restructuring of the Food Corporation of India (FCI)

Inflation and Rates to cool down further

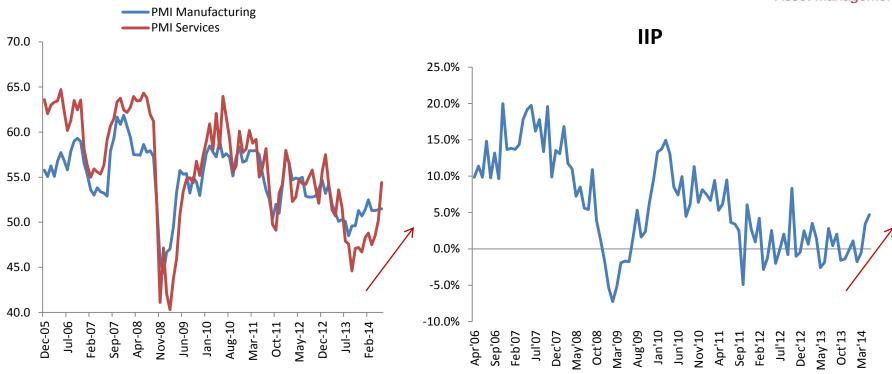




- Both the inflation matrix have registered a sharp decline in the month of June. Favorable base effects will continue to provide lower inflation prints till November.
- More importantly the momentum of Core inflation in case of both wholesale and retail has been trending down vs. its historical average.
- Going forward we expect inflation to atleast achieve RBI glide path thus creating a headroom for monetary easing eventually.

IIP and PMI pick up .. Early signs of recovery

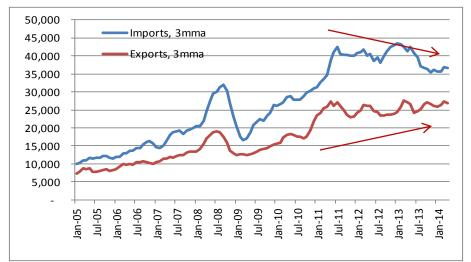


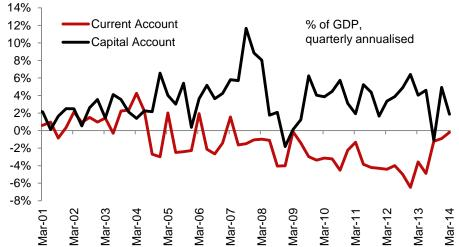


- Industrial activity has shown green shoots since the beginning if the fiscal. High frequency data such as automobile sales freight traffic etc. has also registered positive growth rates.
- The PMI for both manufacturing and services is back to expansionary mode. The business expectation index also hits at revival continuation.
- The nascent sign of recovery in PMI and IIP reflect a cyclical upturn in GDP growth rate.

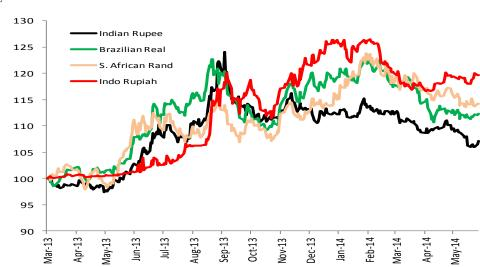
Current Account and Currency have stabilized Policy responses have worked..







- Dramatic reduction seen in India's trade deficit due to falling imports and rising imports
- Gold imports are down 70%. Non Oil, Non Gold imports also down. Current account deficit for quarter ended March 14 is the lowest in 4 years
- Indian Rupee is amongst the best performing in the past 9 months



Source: Bloomberg, BSLAMC

Budget The guiding post



Budget Overview 2014-15

- ✓ GDP growth estimated between 5.4 5.9% as per the economic survey.
- ✓ Fiscal deficit budgeted at 4.1 % of GDP- and fiscal path 3.6% in FY16 and 3% in FY17.
- ✓ Current account deficit expected at 2.1% of GDP
- Revenue deficit projected at 2.9% of GDP
- ✓ Net market borrowing to be Rs. 4.6 lakh crores

Road Map expected

- Market expected clarity on Road map for GST & reforms for Subsidy rationalization.
- ✓ Lack of clarity on the application of GAAR created uncertainty for a host of entities.

Source: Bloomberg, BSLAMC

Budget Math and Our View



FY14 Deficit

- ✓ The fiscal deficit for FY14 was finally pegged at 4.5% of GDP v/s budget estimates of 4.8% of GDP
- ✓ Sharp cut in planned expenditure key reason (10.8% growth vs BE of 29.4%)
- Revenues were running below budget estimates due to slowdown in economic activity and shortfall in divestment receipts

FY15 budget math: More realistic

- ✓ The fiscal arithmetic is based on nominal GDP growth of 13.4%, total revenues rising 15.6% and expenditure rising 12.9%
- ✓ GDP growth assumption moderately optimistic, expect receipts targets to be met on account of non-tax revenues
- ✓ Higher expenditure budgeted for an investment starved economy.
- ✓ Upside risks to fiscal deficit unlikely

Birla Sun Life Asset Management Company Limited

Budget Key Sector announcements



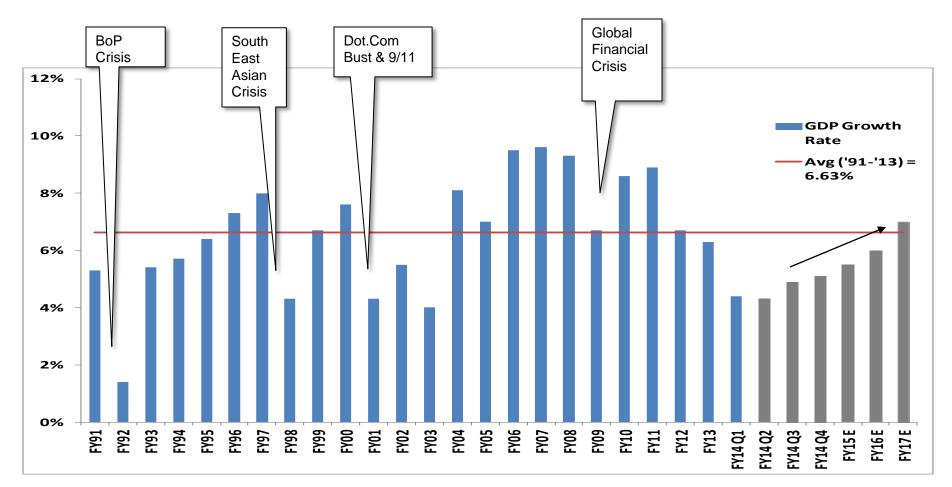
Sector	Impact	Announcements
Infrastructure	Positive for all Road developers/ Asset Owners	NHAI allocation, Plan to construct 8000Km road, Increase in planned Expenditure, REIT
Capital Goods	Positive for T&D companies	New Feeder separation scheme
Capital Goods	Positive for all Industrial companies	Investment allowance of 15% for investments made above Rs250mn as compared to Rs1bn earlier for a period of 3 years.
Power Utilities	Positive for entire sector	Govt. to oversee that all power companies to get adequate coal supply
Banking	Positive for Infra- Finance	Banks to be permitted to raise long term funds for lending to infrastructure sector
Banking and Insurance	Positive for insurance companies	Proposed to increase foreign ownership limit in the insurance sector from 26% to 49% through the FIPB route



India Inc: On the path to recovery

We expect cyclical bottom in GDP growth rates



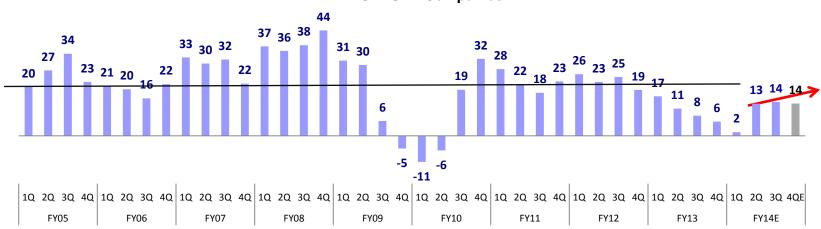


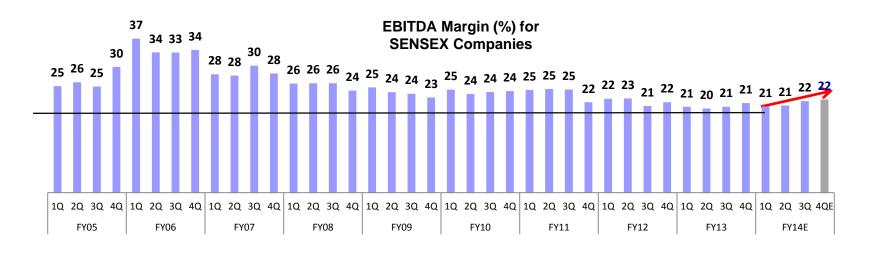
Since '91 India's growth has averaged 6.6%. We believe GDP growth has bottomed out in 2014

Sales and Margins – Slow Recovery has begun



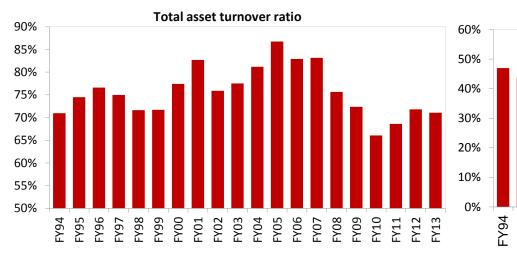


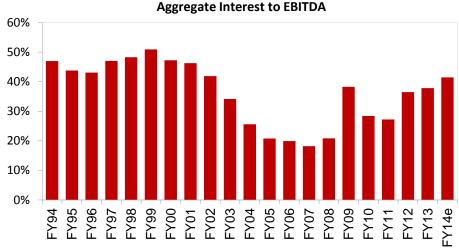




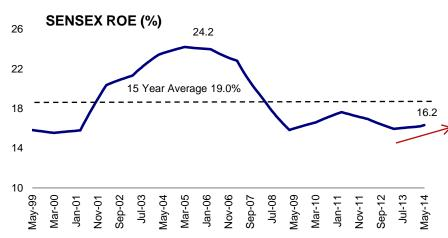
Profitability at cyclical lows .. Margins and Interest costs are key drivers of profits







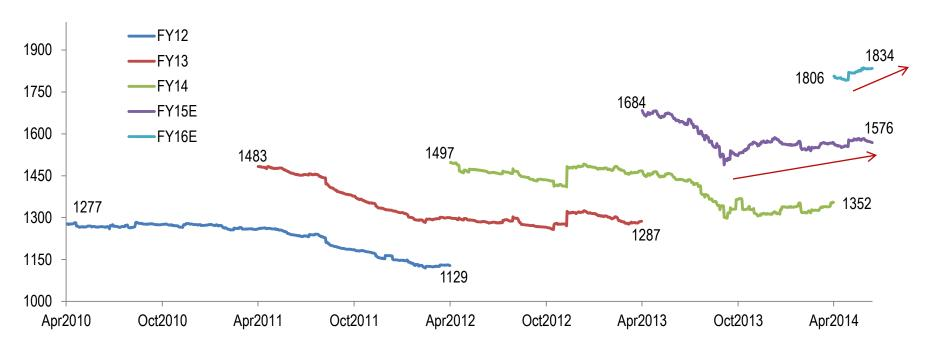




Source: Bloomberg, BSLAMC, IIFL & MOSL

Consensus expectations are still low

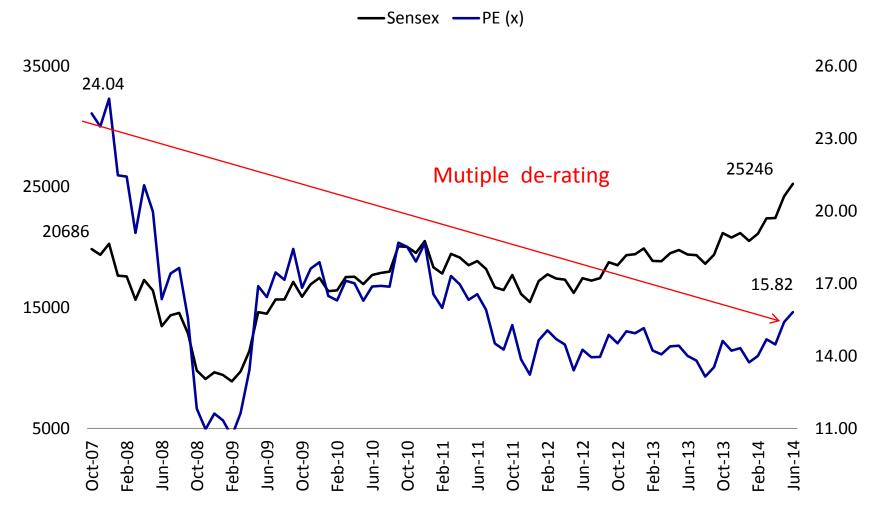




- Over the last four years we have seen an earning decline cycle. In FY12,FY13, FY14 we say sharp cuts in Sensex earnings estimates.
- From Dec 2013 we saw consensus earning revision towards the positive side.
- Historically, analyst estimates for earning growth tends to lag in accelerating GDP growth environment,. Over the course of next few years we expect upwards revision in estimates

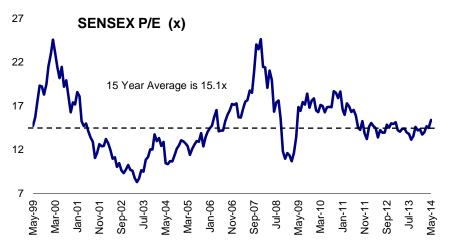
Markets at all time High.. Where are Valuations

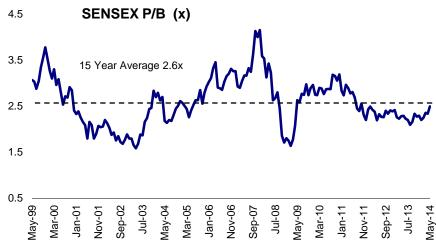


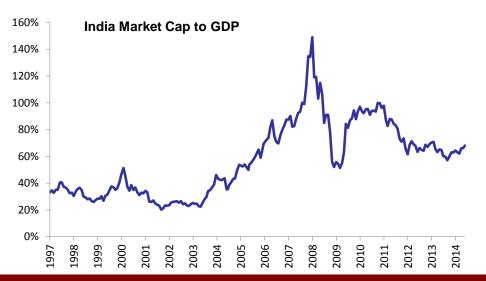


Market valuations are still reasonable







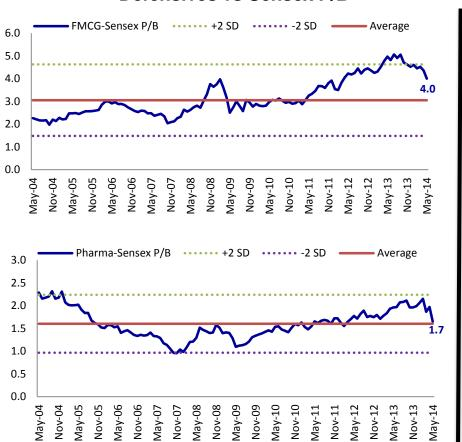


- Valuations are slightly above the Long term averages of 15.1x. Currently Sensex trades at 15.8x 1 Year forward PE.
- Even as indices are trading near all-time high levels, valuation parameters are comfortably below the 2008 highs.
- The current PE are on moderate earnings growth estimates. As earning upgrades cycle sets in on visibility in reform process, valuations will provide further comfort.

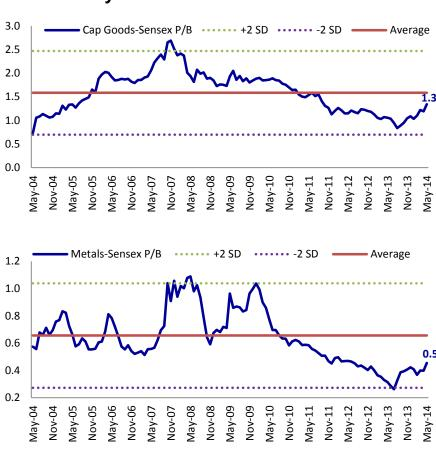
Opportunities in valuation gaps, cyclical more headroom..



Defensives vs Sensex P/B



Cyclicals vs Sensex P/B



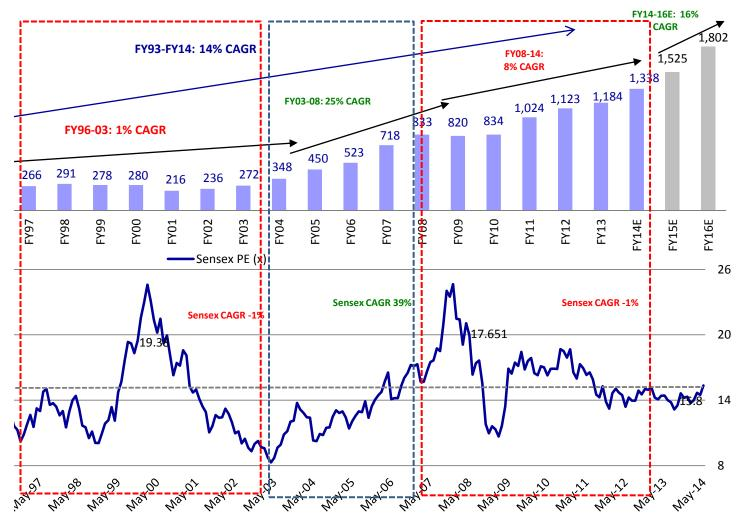
Cyclical sectors trading below their LT average levels makes a compelling case for mean reversion as outlook improves.

24

Sensex Historical Earnings Growth







Birla Sun Life Asset Management Company Limited

Source: MOFSL, BSLAMC

25

Outlook



26

Equity markets have rallied on decisive election outcome leading to hopes of improving pace and quality of economic recovery.

- A pro-reform government coupled with decisive leadership will accelerate the reforms and growth process.
- The depressed corporate profitability will improve over the next 3 to 5 of years as the economy sees a cyclical uptick, clocking CAGR of 18% - driven by higher revenues, operating leverage and interest costs savings.
- Even post the sharp run up- Sensex trades at 1year forward PE of 16.8x. Earning upgrades cycle on visibility in reform process will provide further support to market and valuations.
- We expect cyclical recovery in economy with average GDP growth of 6% over the next 5years with exit GDP of 7.5 to 8%. equity returns will be driven both by earning growth and valuation re-rating providing investor a good investment opportunity.
- In the current scenario, equity investments provide a compelling case over other asset classes. Indian investors should increase their equity allocations and benefit from Indian growth story.



Thank You

Disclaimers



Internal views, estimates, opinions of BSLAMC expressed herein may or may not materialize. These views, estimates, opinions alone are not sufficient and should not be used for the development or implementation of an investment strategy. The portfolio of the scheme is subject to changes within the provisions of the Scheme Information Document(SID) of the scheme. Please refer to the SID for asset allocation, investment strategy and scheme specific risk factors. Forward looking statements are based on internal views and assumptions and subject to known and unknown risks and uncertainties which could materially impact or differ the actual results or performance from those expressed or implied under those statements.

This document is strictly confidential and meant for private circulation only and should not at any point of time be construed to be an invitation to the public for subscribing to the units of Birla Sun Life Mutual Fund. Please note that this is not an advertisement. The document is solely for the information and understanding of intended recipients only. If you are not the intended recipient, you are hereby notified that any use, distribution, reproduction or any action taken or omitted to be taken in reliance upon the same is prohibited and may be unlawful. Views expressed herein should not be construed as investment advice to any party and are not necessarily those of Birla Sun Life Asset Management Company Ltd.(BSLAMC) or any of their officers, employees, personnel, directors and BSLAMC and its officers, employees, personnel, directors do not accept responsibility for the editorial content. Wherever possible, all the figures and data given are dated, and the same may or may not be relevant at a future date. Further the opinions expressed and facts referred to in this document are subject to change without notice and BSLAMC is under no obligation to update the same. While utmost care has been exercised, BSLAMC or any of its officers, employees, personnel, directors make no representation or warranty, express or implied, as to the accuracy, completeness or reliability of the content and hereby disclaim any liability with regard to the same.

Recipients of this material should exercise due care and read the scheme information document (including if necessary, obtaining the advice of tax/legal/accounting/financial/other professional(s) prior to taking of any decision, acting or omitting to act. Further, the recipient shall not copy/circulate contents of this document, in part or in whole, or in any other manner whatsoever without prior and explicit approval of BSLAMC.

Statutory Details & Risk Factors



Statutory Details: Constitution: Birla Sun Life Mutual Fund (BSLMF) has been set up as a Trust under the Indian Trusts Act, 1882. **Sponsors:** Aditya Birla Financial Services Private Limited and Sun Life (India) AMC Investments Inc. (liability restricted to seed corpus of 1 Lac). **Trustee:** Birla Sun Life Trustee Company Pvt. Ltd. **Investment Manager:** Birla Sun Life Asset Management Company Ltd.

Risk Factors: Mutual Funds and securities investments are subject to market risks and there can be no assurance or guarantee that the objectives of the Scheme will be achieved. As with any investment in securities, the NAV of the Units issued under the Scheme may go up or down depending on the various factors and forces affecting capital markets and money markets. Past performance of the Sponsor / Investment Manager / Mutual Fund does not indicate the future performance of the Schemes and may not necessarily provide a basis of comparison with other investments. The names of the Schemes do not, in any manner, indicate either the quality of the Schemes or their future prospects or returns. Unitholders in the schemes are not being offered any guaranteed/assured returns. Investors should read the Statement of Additional Information / Scheme Information Document/ Key Information Memorandum available at Investor Service Centers and with distributors carefully before investing.

The Material provided in this communication cannot be reproduced or quoted anywhere without express permission from Birla Sun Life Asset Management Company Ltd.